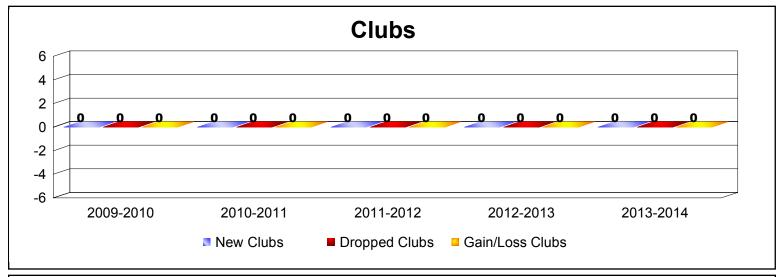
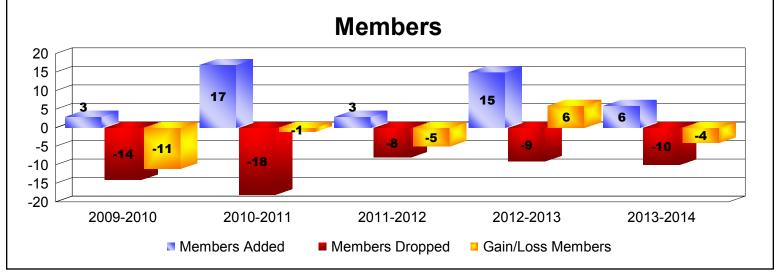
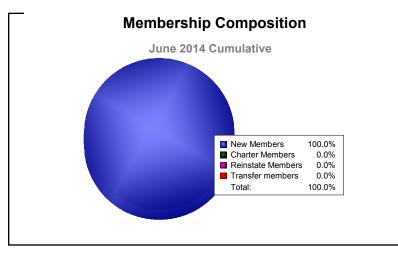
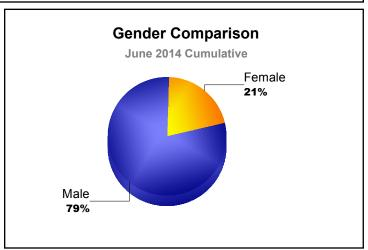
| Year | New Clubs | Dropped Clubs | Gain/ Loss Clubs | New Members | Charter Members | Reinstate Members | Transfer Members | Total Member Added | Total Members Dropped | Gain/ Loss Members |
|-----------|--------------|------------------|------------------------|----------------|--------------------|----------------------|---------------------|--------------------------|-----------------------------|--------------------------|
| 2009-2010 | 0 | 0 | 0 | 3 | 0 | 0 | 0 | 3 | -14 | -11 |
| 2010-2011 | 0 | 0 | 0 | 11 | 0 | 2 | 4 | 17 | -18 | -1 |
| 2011-2012 | 0 | 0 | 0 | 2 | 0 | 0 | 1 | 3 | -8 | -5 |
| 2012-2013 | 0 | 0 | 0 | 14 | 0 | 1 | 0 | 15 | -9 | 6 |
| 2013-2014 | 0 | 0 | 0 | 6 | 0 | 0 | 0 | 6 | -10 | -4 |
| Average | 0 | 0 | 0 | 7 | 0 | 1 | 1 | 9 | -12 | -3 |





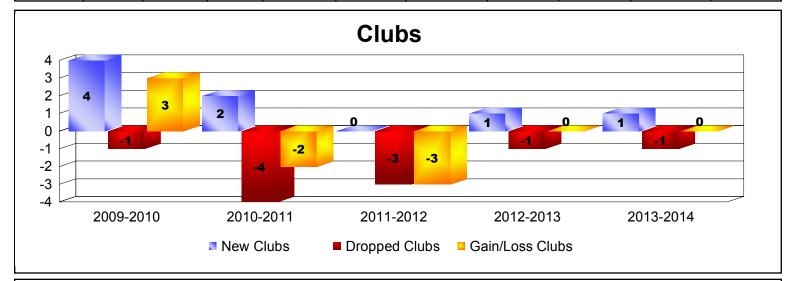


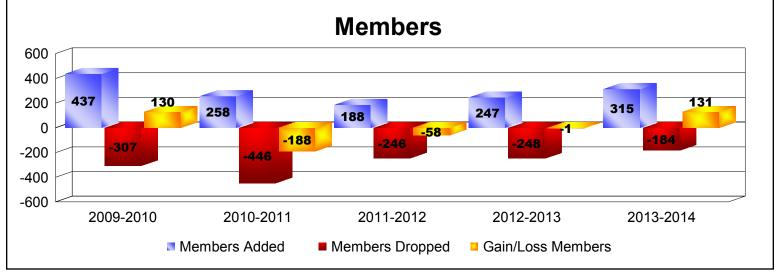


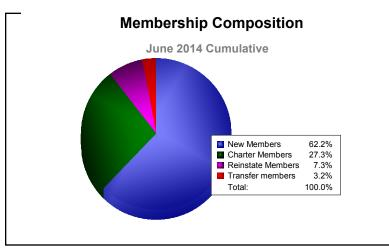
MBR0065 Page 1 of 2 9/2/2014 12:31:03PM

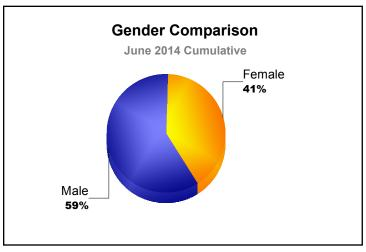
District 46 NEVADA As of June 2014 Cumulative

| Year | New Clubs | Dropped Clubs | Gain/ Loss Clubs | New Members | Charter Members | Reinstate Members | Transfer Members | Total Member Added | Total Members Dropped | Gain/ Loss Members |
|-----------|--------------|------------------|------------------------|----------------|--------------------|----------------------|---------------------|--------------------------|-----------------------------|--------------------------|
| 2009-2010 | 4 | -1 | 3 | 232 | 137 | 39 | 29 | 437 | -307 | 130 |
| 2010-2011 | 2 | -4 | -2 | 159 | 51 | 19 | 29 | 258 | -446 | -188 |
| 2011-2012 | 0 | -3 | -3 | 135 | 0 | 25 | 28 | 188 | -246 | -58 |
| 2012-2013 | 1 | -1 | 0 | 157 | 44 | 27 | 19 | 247 | -248 | -1 |
| 2013-2014 | 1 | -1 | 0 | 196 | 86 | 23 | 10 | 315 | -184 | 131 |
| Average | 2 | -2 | 0 | 176 | 64 | 27 | 23 | 289 | -286 | 3 |









MBR0065 Page 2 of 2 9/2/2014 12:31:03PM